Data Sheet

Advanced Force / Torque Indicator Model 5i

32-1128 REV 0319



The 5i advanced digital force / torque indicator is designed to work with a wide range of Mark-10 remote force and torque sensors (see page 3). With exclusive Plug & Test[™] technology, all calibration and configuration data is saved within the sensor's smart connector, not the indicator, allowing for true interchangeability. In addition, all sensors are fully compatible with other Mark-10 indicators.

The 5i shares its menu structure and most specifications with Series 5 digital force gauges. The sampling rate is a blazing fast 7,000 Hz, producing accurate results even for quick-action tests. A large, backlit graphics LCD displays large, legible characters, while the simple menu navigation allows for quick access to the indicator's many features and configurable parameters. Data can be transferred to a PC or data collectors via USB, RS-232, Mitutoyo (Digimatic), or analog outputs.

On-board data memory for up to 1,000 readings is included, as are statistical calculations with output to a PC. Integrated set points with indicators and outputs are ideal for pass-fail testing and for triggering external

devices such as an alarm, relay, or test stand. An analog load bar is shown on the display for graphical representation of applied force or torque.

The 5i's averaging mode addresses the need to record the average

load over time, while external trigger mode makes switch activation testing simple and accurate.

The 5i includes MESUR™ Lite data acquisition software. MESUR[™] Lite tabulates continuous or single point data. Data saved in the indicator's memory can also be downloaded in bulk. One-click export to Excel easily allows for further data manipulation.



Page 1 of 4

5i is shown mounted to an optional AC1008 tabletop stand with Series R50 torque sensor

- **Features** Interchangeable force and torgue sensors through
- Plug & Test[™] technology Sensor password protection, for preventing use of an
- High-speed 7,000 Hz sampling rate
- USB, RS-232, Mitutoyo, and analog outputs

is included with the 5i

- 1,000-point data memory with statistics and outputs
- Live load bar graph with set point markers

Display Indicators

unauthorized sensor

Set points

Pass/fail indicators Automatic output indicator Battery indicator Number of saved data points



Mark-10 Corporation Www.mark-10.com info@mark-10.com Toll-free: 888-MARK-TEN
Tel: 631-842-9200
Fax: 631-842-9201

SP 7 PK 176

Tension / compression indicator / Clockwise / counter-clockwise indicator

Peak readings

Programmable set points, with indicators and outputs

Averaging mode - calculates average readings over time

External trigger mode - for switch contact testing or

Password protection of individual keys and calibration

Peak readings and set points always displayed

remotely stopping display update

Configurable audio alarms and key tones

Current reading

- Measurement mode
- Units of measurement
- Analog load bar w/set point markers



Specifications subject to change without prior notice

5.66 0.050 0.151 0.152 0.25 0.25 0.352 0.352 0.354 0.355 0.354 0.555 0.354 0.455 0.355 0.455 0.455 0.455 0.455 0.455 Equat to Decisi Desertional Gamps Mannery

75.0

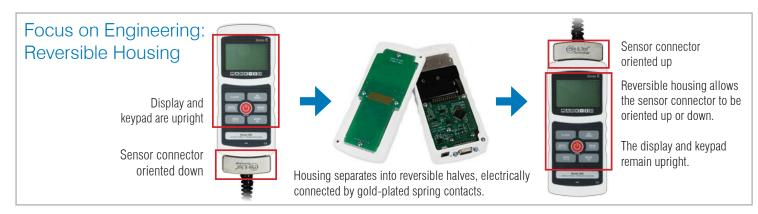
MA

Data Sheet

Advanced Force / Torque Indicator Model 5i

32-1128 REV 0319

Page 2 of 4



Focus on Engineering: Plug & Test™ Technology



Conception of the second secon

^ Unique Plug & Test[™] technology allows for interchangeable sensors to be used with a Mark-10 model 7i, 5i, or 3i indicator. All calibration and configuration data is saved in the smart connector.



^ The Plug & Test[™] connector locks into the receptacle in the indicator when fully inserted. Dual buttons on the indicator housing release the connector for easy removal. Gold plated spring contacts ensure long lasting and reliable connection.

Specifications

Accuracy:	$\pm 0.1\%$ of full scale + sensor
Sampling Rate:	7,000 Hz
Power:	AC or rechargeable battery. Multi-step low battery indicator is displayed, gauge shuts off automatically when power is too low.
Battery life:	Backlight on / off: up to 7 / 24 hours of continuous use
Outputs:	USB / RS-232: Configurable up to 115,200 baud. Includes Gauge Control Language 2 for full computer control. Mitutoyo (Digimatic): Serial BCD suitable for all Mitutoyo SPC-compatible devices. Analog: ±1 VDC, ±2% of full scale at capacity. General purpose: Three open drain outputs, one input. Set points: Three open drain lines.
Configurable settings:	Digital filters, outputs, automatic output (via USB/RS-232), automatic shutoff, default settings, averaging mode, external trigger, passwords, key tones, audio alarms, backlight, calibration.
Weight:	0.7 lb [0.3 kg]
Environmental requirements:	40 - 100°F, max. 96% humidity, non-condensating
Warranty:	3 years (see individual statement for further details)



Mark-10 Corporation ■ www.mark-10.com ■ info@mark-10.com Toll-free: 888-MARK-TEN ■ Tel: 631-842-9200 ■ Fax: 631-842-9201



Data Sheet Advanced Force / Torque Indicator Model 5i

32-1128 REV 0319



The 5i force / torque indicator is shipped as shown at left, and includes the following accessories:

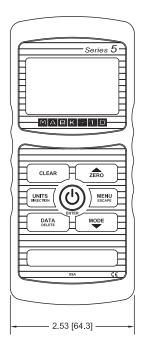
- (1) Carrying case
- (1) USB cable
- (1) AC adapter
- (1) Resource CD (USB driver, MESUR™ Lite software, MESUR[™]gauge software demo, and user's guide)
- (1) Certificate of calibration. If ordered with a sensor, a NISTtraceable certificate of calibration for the set (indicator + sensor) can be supplied upon request, at no additional charge.

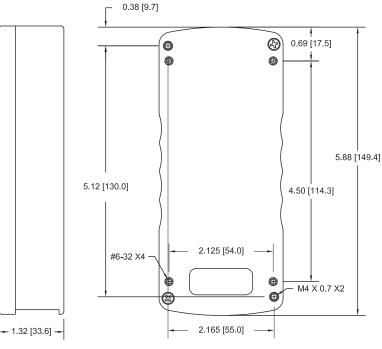
Force and torque sensors are available separately.

Ordering Information

Model	Description
M5I	Advanced force / torque indicator, 110V
M5IE	Advanced force / torque indicator, 220V, European Plug
M5IU	Advanced force / torque indicator, 220V, UK Plug
M5IA	Advanced force / torque indicator, 220V, Australian Plug
AC1008	Tabletop mounting kit for 7i/5i/3i

Dimensions in [mm]







Mark-10 Corporation Www.mark-10.com info@mark-10.com Toll-free: 888-MARK-TEN
Tel: 631-842-9200
Fax: 631-842-9201



Page 3 of 4

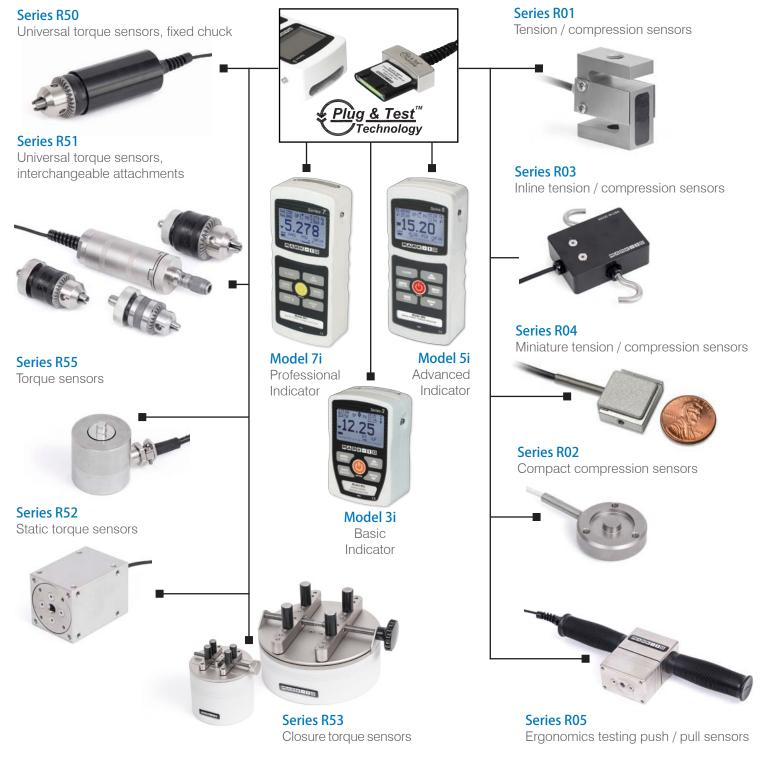
Specifications subject to change without prior notice

Data Sheet Advanced Force / Torque Indicator Model 5i

32-1128 REV 0319

Page 4 of 4

Models 7i, 5i, and 3i force / torque indicators are designed for use with Mark-10's Plug & Test[™] remote force and torque sensors. All calibration and configuration data is saved within the sensors' smart connectors - not the indicator - allowing for true interchangeability. Each sensor series is available in a range of capacities, from 0.25 to 10,000 lbF (1 N to 50 kN) full scale and from 10 ozFin to 5,000 lbFin (7 Ncm to 550 Nm) full scale. Refer to individual sensor data sheets for further details.





Mark-10 Corporation ■ www.mark-10.com ■ info@mark-10.com Toll-free: 888-MARK-TEN ■ Tel: 631-842-9200 ■ Fax: 631-842-9201



Specifications subject to change without prior notice